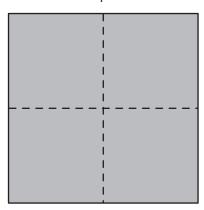
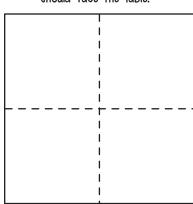
## How to Make a Fortune Teller

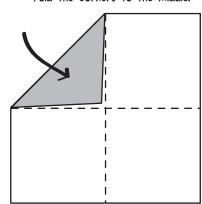
Fold in half and unfold. Repeat.



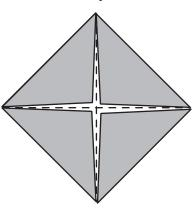
Flip the paper. The side with the desing should face the table.



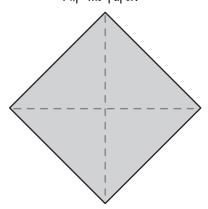
Fold the corners to the middle.



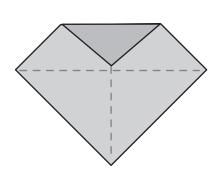
This is what you should see.



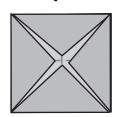
Flip the paper.



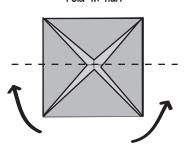
Fold the corners to the middle again.



This is what you should see.



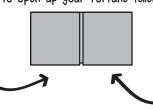
Fold in half

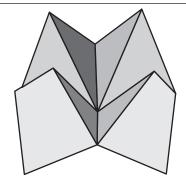


This is what you should see.



Push your fingers in and wiggle them to open up your fortune teller.





Copyright Easy Peasy and Fun © 2017 www.easypeasyandfun.com For personal and educational use only.